N-16016/1/2023-BFT-II I/1602436/2024





Date: 06-08-2024

No. N-16016/1/2023-Bft-II

To,

The Addl. Commissioner/Regional Director (I/c) / SRO (I/C) Regional/Sub Regional Office ESI Corporation

Subject: Forwarding of user manual for bulk Aadhaar seeding of ESIC beneficiaries through employer portal - reg.

Sir/Madam,

Please refer to this office earlier instructions dated-20.06.2023, 17.07.2023, 20.07.2023, 04.10.2023 & 10.01.2024 wherein process of Aadhaar seeding through OTP authentication, biometric authentication & face authentication were circulated in detail for information and necessary action by all the field offices.

In this regard, it is informed that ICT Division, Hqrs has recently made provisions for bulk Aadhaar seeding in the employer portal. Using this facility, employers will be able to seed Aadhaar details of insured persons and their family members in bulk by providing their Aadhaar number and attached mobile number in the Bulk Aadhaar Seeding Template downloaded from the link given at the employer portal. This facility has been deployed by ICT Division w.e.f. 02.08.2024. The user manual for the same is attached herewith for information and necessary action.

Before uploading Aadhaar and mobile number of the ESIC beneficiaries in the "Bulk Aadhaar Seeding Template" by the employer, it must be ensured that-

- The details uploaded are correct and as per Aadhaar. In case of mismatch, Aadhaar will not be seeded in application.
- If a beneficiary desires to change personal details in ESIC portal as per Aadhaar, he/she may do the same through IP/employer portal or contact their designated ESIC Branch Office along with the documents required. For correction in Aadhaar data, he/she may update the same as per UIDAI guidelines.

N-16016/1/2023-BFT-II I/1602436/2024

• In case of minor family member, mobile number of IP/Parent/Guardian may be uploaded.

 Users (employer) should not change any details of IPs or family members in downloaded template. They are only required to enter Aadhaar and mobile number of beneficiaries.

It may be noted that the above feature is in addition to existing OTP based authentication, biometric authentication & face authentication through AAA+ App and all these processes of Aadhaar seeding will continue.

Therefore, all the field offices are requested to examine the employer-wise Aadhaar seeding report generated through system and focus on targeting employers with a large number of beneficiaries who have yet to seed their Aadhaar data in ESIC database.

Further, it is also requested to give wide publicity of this new feature in their jurisdiction to expedite the Aadhaar seeding of IPs and their family members to complete the process of Aadhaar seeding in time bound manner.

This issues with the approval of competent authority.

Yours faithfully,
Signed by Sunil Yadav
Date: 06-08-2024 15:57:32
(Sunil Yadav)
Dy. Director (Bft.)

Copy to: Web content manager for uploading the circular on ESIC website





Bulk Aadhaar Seeding





Bulk Aadhaar Seeding

ESIC is a social security organization under Ministry of Labour and Employment which provides medical and cash benefits in the exigencies of sickness, maternity, disablement, death, employment injury and unemployment to the workers in the lower wage bracket and their family members. Designed for those in the lower wage category, the ESI Scheme operates on contributions from both employers and employees at predetermined rates.





Bulk

Aadhaar

Seeding

However, lack of identification and authentication data poses operational challenges. To address this issue, Aadhaar Seeding initiative was introduced to streamline the process of linking Aadhaar numbers with ESIC for seamless authentication and verification. Currently, ESIC employs eKYC authentication facility utilizing various modes such as OTP, Biometric, and Face Authentication to seed Aadhaar and validate demographic details against the Aadhaar Database.

In this proposal, it was suggested to implementing a system for bulk Aadhaar seeding for employers, enabling them to upload a CSV file containing employee demographic details and Aadhaar numbers. The system will utilize the Yes/No authentication facility of UIDAI for verification and establish consent via SMS post-transaction with an opt-out option.

www.esic.gov.in

Home Delivery of drugs

to ESI beneficiaries



ESIC

A

Promise

to Your

Well-being

0

D

in



Employer Leg

Insurance Medical Practitioner

Version 1.0 Created On: 04-07-2024

Click here

Lawyer

Employer Homepage







No physical processing of paper is undertaken by ESIC for registration of Employer. If there is any complaint to the contrary, the same may be made on help-shramsuvidha[at]gov[dot]in

We Are Migrating To One Unit One Identifier

Government of India plans to do away with all employer codes being issued by separate labour enforcement agencies such as ESIC, EPFO, O/O CIC(C) and DGMS etc by replacing them with new Labour Identification Number (LIN). Your unit has already been allotted a LIN and the same can be obtained online using http://tinyurl.com/whatismylin Please verify the information associated with your LIN before the current employer codes are rendered useless. The procedure to verify the information is given in http://tinyurl.com/shramsuvidhahowto For any support please contact help-shramsuvidha[at]gov[dot]in

After entering Username, Password and captcha Click here to Login

Employer Login Username/LIN 1100000000000000002 Password Captcha * ca3b80a C Type your Captcha Sign Up Forgot password? Check Password Policy Username Common Registration Link For ESIC / EPFO Unified ECR link for ESIC/EPFO Manual for Employer and Employee Registration through Portal

Employer Homepage



Employer Login: 1100000000000000 (LIN No. 8974653874)

F-2

EMPLOYER

- Update Employer Details
- Create Subunit Registration
- User Manual for Mobile/Bank update
- Accident Report (Form 12)
- Accident Report Print / PDF Form
- Wage Contributory Record
- Reply For Abstention Verification

EMPLOYEE (INSURED PERSON)

Enroll Employee with previously allotted ESI Number

Last Logged In Friday, August 02, 2024 at 2:59 PM

- Register/Enroll New Employee
- Update Particulars of Insured Person
- Update Mobile Number of Insured Person
- Bulk Upload of Mobile Number
- Bulk Upload of Account Number
- Bulk Aadhaar Seeding NEW

MONTHLY CONTRIBUTION

- File Monthly Contributions
- Generate Challan
- Modify Challan
- ViewContributionHistory
- Omitted Wages Challan
- Contractor/Principal Employer Master
- IP Mapping with Contractor/Principal Employer

Click here to do Seed Aadhaar in Bulk

Employer Homepage



User Login: 11000000000000000 Friday, August 02, 2024 9:33:24 AM

Employer Bulk Aadhaar Seeding (of existing Insured Persons)

Employer Code:*	11000000000000002		
Bulk Upload via Excel File :*	Choose File No file chosen	Upload Excel File	Download Excel File

lotor

- 1. Employer must ensure that the details uploaded are correct and as per Aadhaar. In case of mismatch Aadhaar will not be seeded in Application.
- 2. Incase of minor: IP/Parent/quardian mobile number to be uploaded
- 3. User shall not change any details in template, he/she must enter Aadhaar and Mobile number only,
- 4. The mobile number tagged with the Aadhaar of the beneficiaries may only be provided.

Click here to download

Template

- 1. Before uploading Aadhaar and mobile number of the beneficiaries in the Bulk Aadhaar Seeding Template, Employer must ensure that the details uploaded are correct and as per Aadhaar. In case of mismatch Aadhaar will not be seeded in Application.
- 2. If you desire to change demographics as per Aadhaar, please contact to your designated ESIC Branch Office. For correction in Aadhaar details, please contact to UIDAI.
- 3. Incase of minor; IP/Parent/guardian mobile number to be uploaded.
- 4. User shall not change any details in template, he/she must enter Aadhaar and Mobile number only.
- 5. The mobile number tagged with the Aadhaar of the beneficiaries may only be provided.



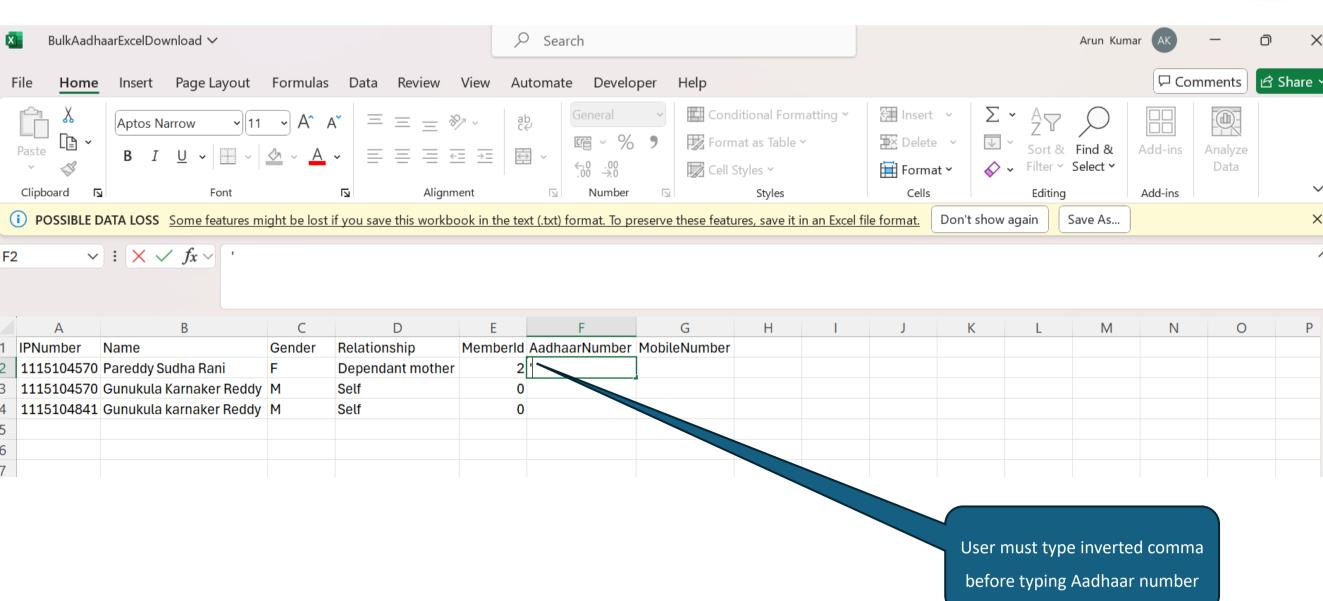
Download





Bulk Aadhaar Seeding Template

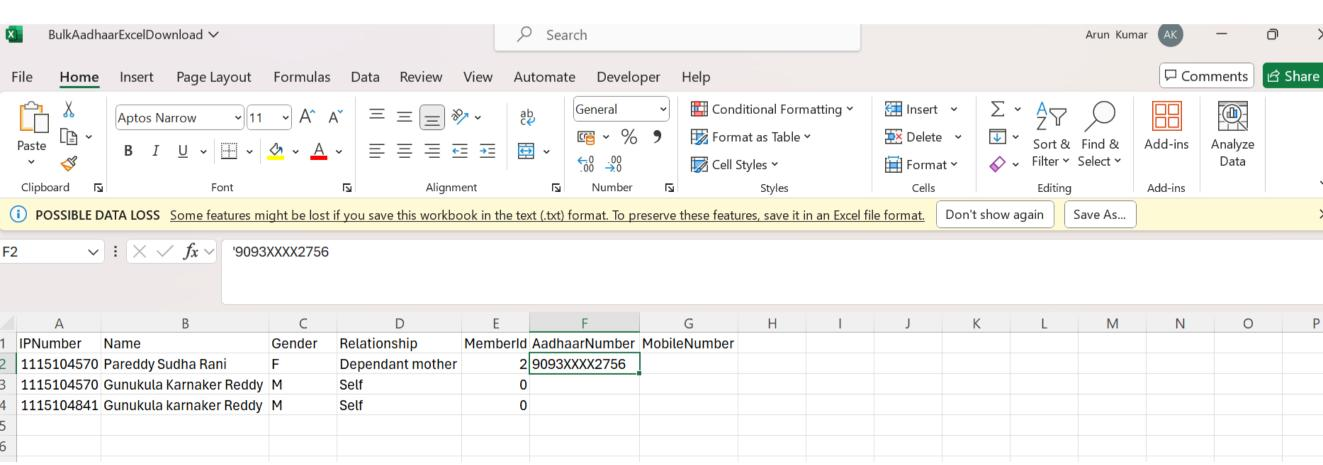




Version 1.0 Created On: 04-07-2024

Bulk Aadhaar Seeding Template



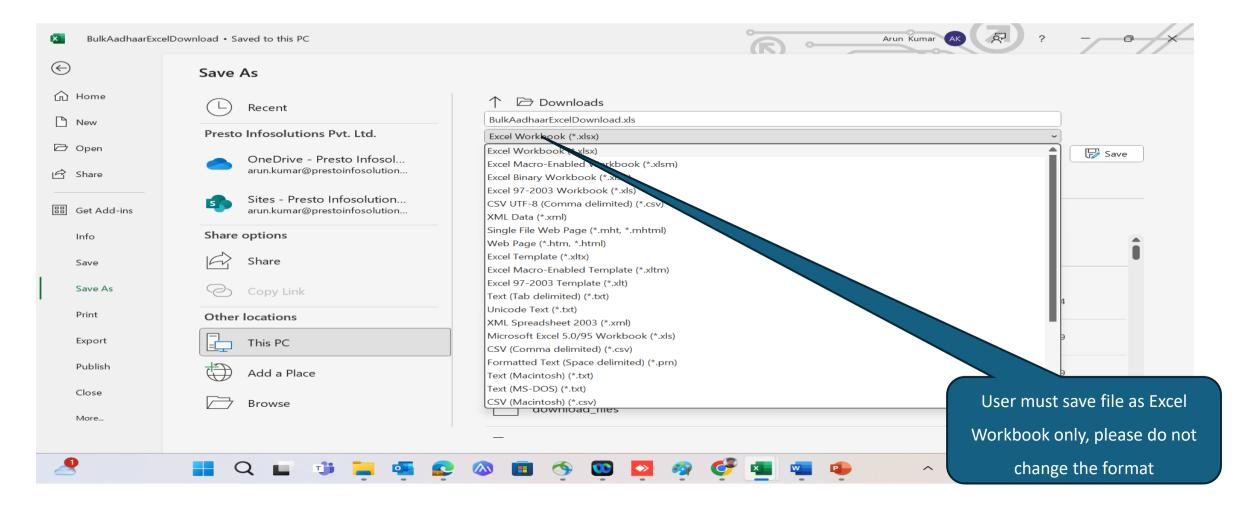


After uploading Mandatory details user must save the file and Upload the same.



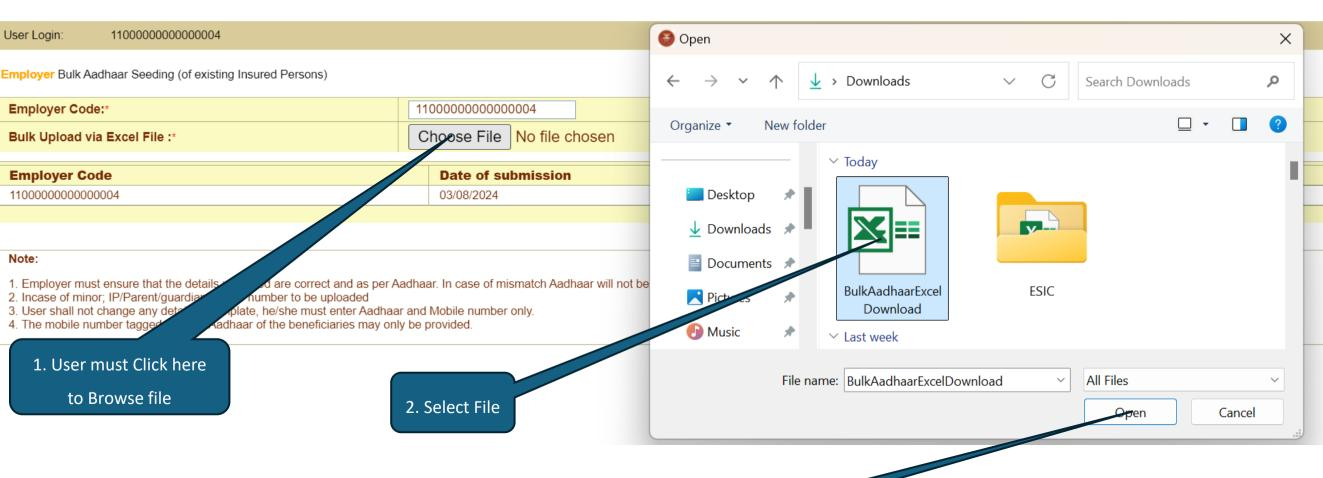
Bulk Aadhaar Seeding Template





Employer_Bulk Aadhaar Seeding_ Upload Template





3. Click on Open

Version 1.0 Created On: 04-07-2024

Employer_Bulk Aadhaar Seeding_ Upload Template



Employer Bulk Aadhaar Seeding (of existing Insured Persons)

Employer Code:*	1100000000000004								
Bulk Upload via Excel File :*	Choose File BulkAadhaaownload.xls Upload Excel File	Download Excel File							
Employer Code	Date of submission	Action							
1100000000000004	03/08/2024	Click Here to view Status for further action							

Note:

- 1. Employer must ensure that the details uploaded are correct and as per Aad are case of mismatch Aadhaar will not be seeded in Application.
- 2. Incase of minor; IP/Parent/guardian mobile number to be uploaded
- 3. User shall not change any details in template, he/she must enter and Mobile number only.
- 4. The mobile number tagged with the Aadhaar of the began may only be provided.

Click here to Upload

Employer_Bulk Aadhaar Seeding Success





Employer_Bulk Aadhaar Seeding Success

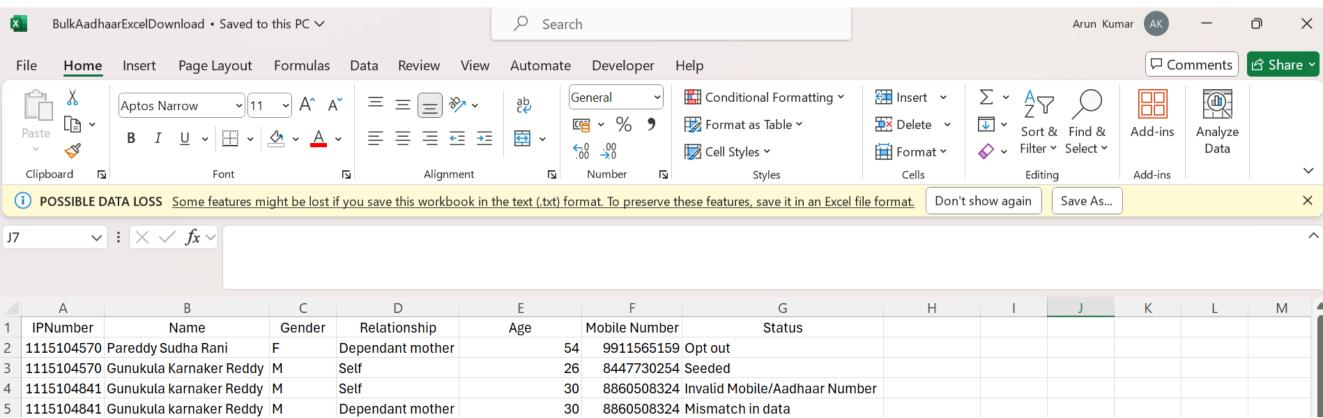


User Login: 11001183010001018			Frida	sy, August 02, 2024 11:41:33 AM	(h)	
Employer Bulk Aadhaar Seeding (of existing Insured Persons)						
Employer Code:	1001183010001018					
Bulk Upload via Excel File :*	rowse No file selected. Uploa	ad Excel File Do	wnload Excel File			
Aadhaar verification of Insured P	ersons through bulk upload is in process.	s. Please view the statu	ıs / result after 24	hours for further necessary action!.		
Employer Code	Date of submission			Action		
11001183010001018	02/08/2024			Click Here to view Status for further action		
Note:						
Employer must ensure that the details uploaded are correct and as per Aadhaar. In case 2. Incase of minor, IP/Parent/guardian mobile number to be uploaded User shall not change any details in template, he/she must enter Aadhaar and Mobile num The mobile number tagged with the Aadhaar of the beneficiaries may only be provided.						

Report will be available after 24 hours. For example, Employer has uploaded Bulk Aadhaar seeding sheet on 7 pm 01-08-2024, then he/she must check the status after 7pm 02-08-2024.

Employer_Bulk Aadhaar Seeding Report









Thank You

